Recreational Marijuana Tax Revenue Forecast – Experience from Colorado



FEDERATION OF TAX ADMINISTRATORS: 2015 REVENUE ESTIMATING CONFERENCE

LARSON SILBAUGH SENIOR ECONOMIST COLORADO LEGISLATIVE COUNCIL SEPTEMBER 28, 2015

LARSON.SILBAUGH@STATE.CO.US

303-866-4720 WWW.COLORADO.GOV/LCS

Colorado Tax Structure

	Recreational Marijuana	Medical Marijuana
State Sales Tax (2.9%)		
Excise Tax (15.0%)		
Special Sales Tax (10.0%)		

- Total market marijuana = price x consumption
- Prices = based on medical marijuana
- Total consumption = MJ users x avg. annual consumption
- Visitor consumption



- State Population
- Usage rate from federal survey
 - SAMSHA Substance Abuse and Mental Health Services Administration, National Survey on Drug Use and Health
 - About 500,000 MJ users



- Average annual usage
 - o survey data 6.5 ounces per year
- We assumed 3.5 ounces per year

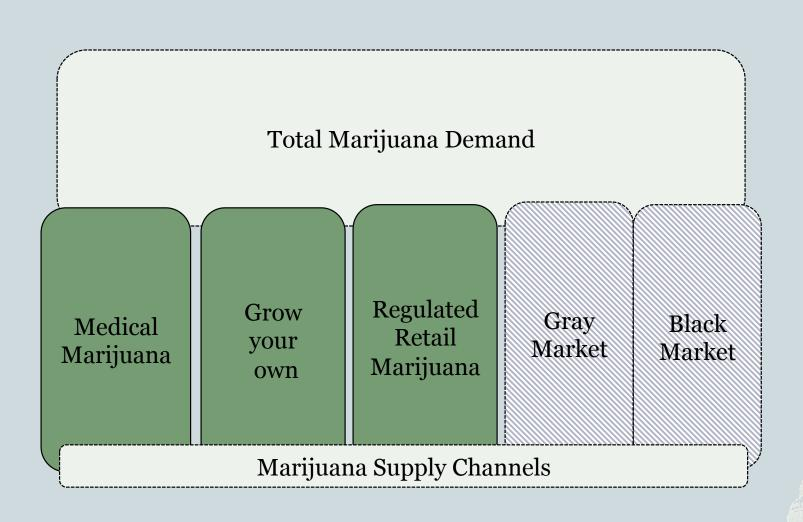


Visitor consumption

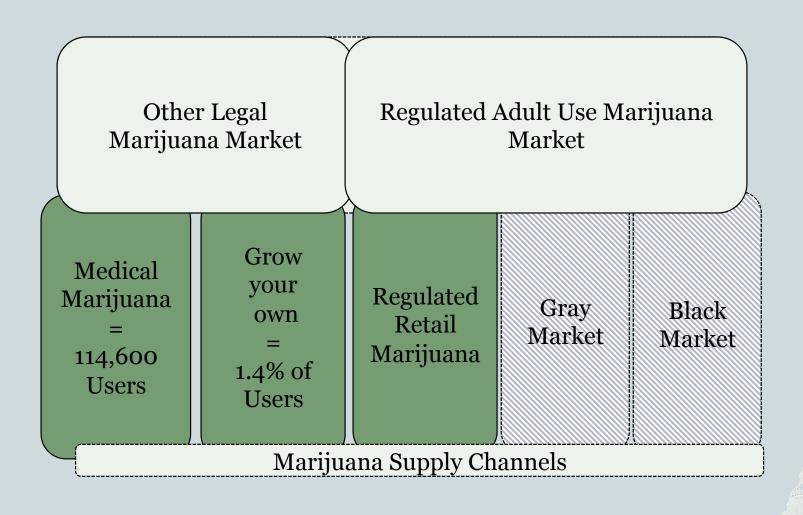
- o Colorado visitors x national usage rate x \$20 (1 gram)
- Visitors to Amsterdam purchased between \$20 and \$40 per
 visit



Supply of Marijuana



Supply of Marijuana



Initial Estimate

	Recreational Marijuana	Medical Marijuana
State Sales Tax (2.9%)		
Excise Tax (15.0%)	\$27.5 million	
Special Sales Tax (10.0%)	\$39.5 million	

Initial Estimate

Initial Estimate for FY 2014-15, Summer 2013

lical juana

State Sales T

\$67.0 Million

Excise Tax

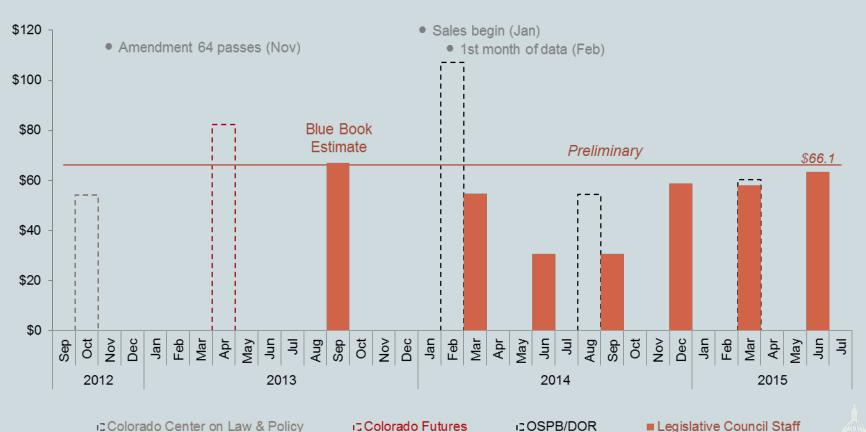
Actual FY 2014-15 Collections

Special Sales 7 x (10.0%)

\$66.1 Million

Revenue Estimates

FY 2014-15 Retail Marijuana **Revenue Estimates Over Time**



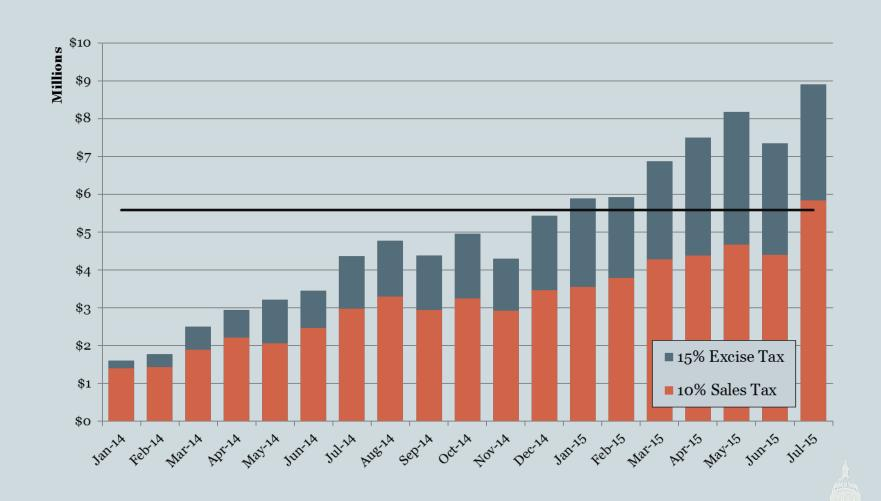
Colorado Futures

i⊇OSPB/DOR

■ Legislative Council Staff

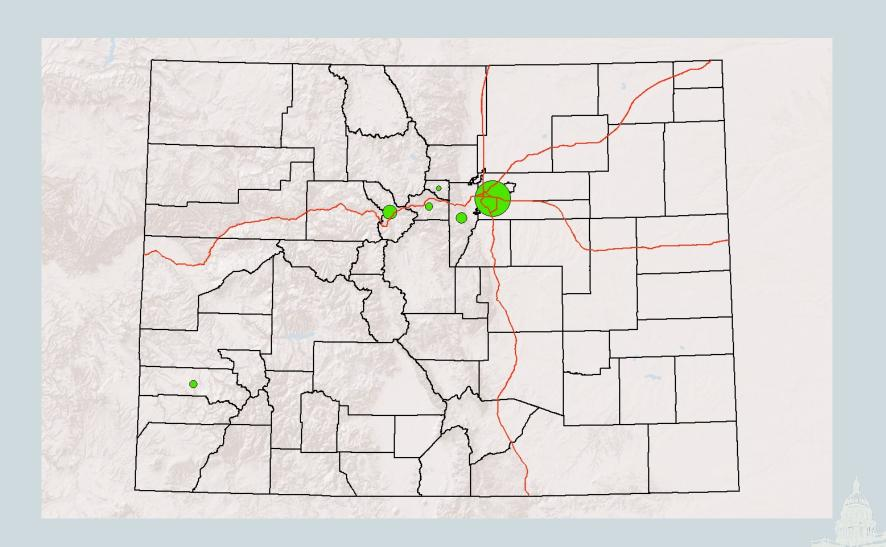
Source: Colorado Legislative Council, CO Department of Revenue, Colorado Center on Law and Policy, Colorado Futures

Monthly Tax Collections



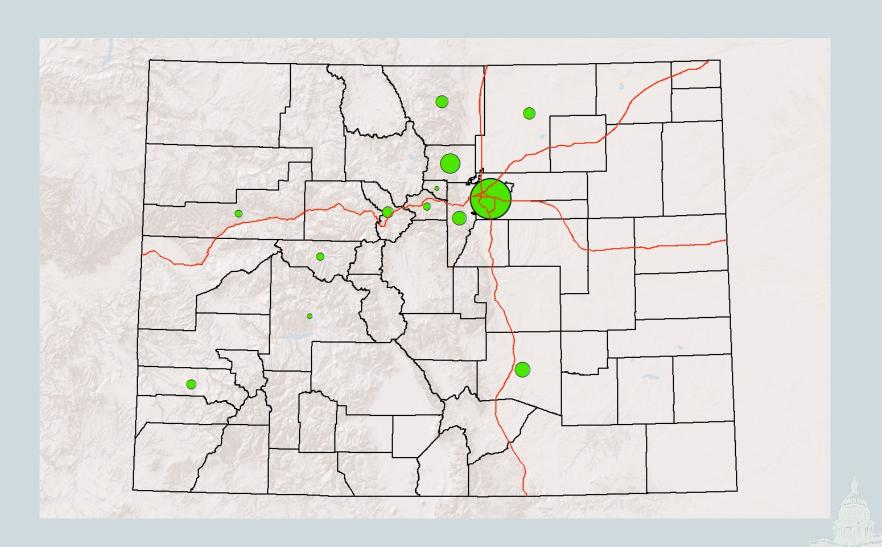
Source: CO Department of Revenue

Sales by County – January 2014



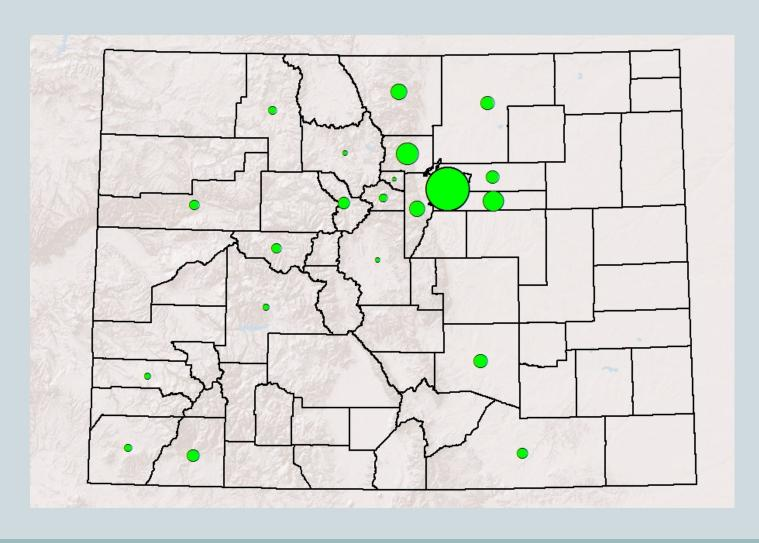
Source: CO Department of Revenue, map produced by Legislative Council Staff

Sales by County – July 2014



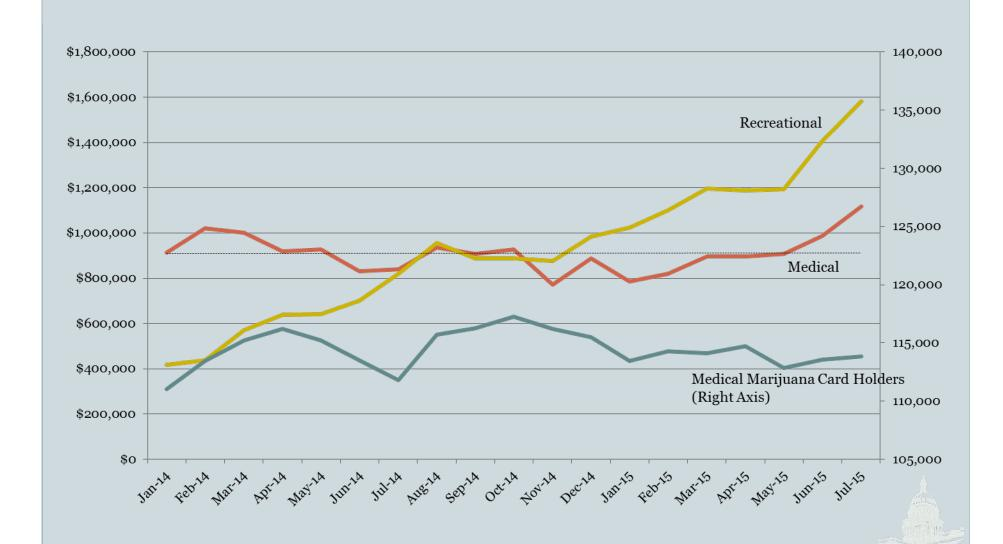
Source: CO Department of Revenue, map produced by Legislative Council Staff

Sales by County – July 2015



Source: CO Department of Revenue, map produced by Legislative Council Staff

Medical vs. Recreational Marijuana Sales



Source: CO Department of Revenue

Questions