

Motor Fuels

FTA

Electronic Commerce

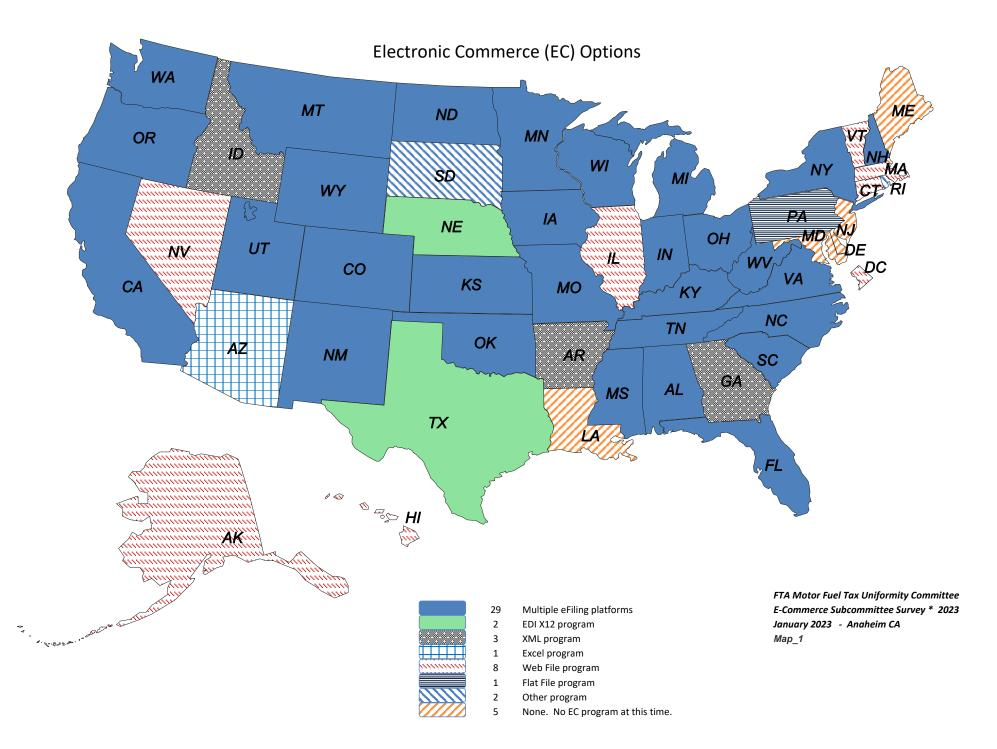
Survey Maps

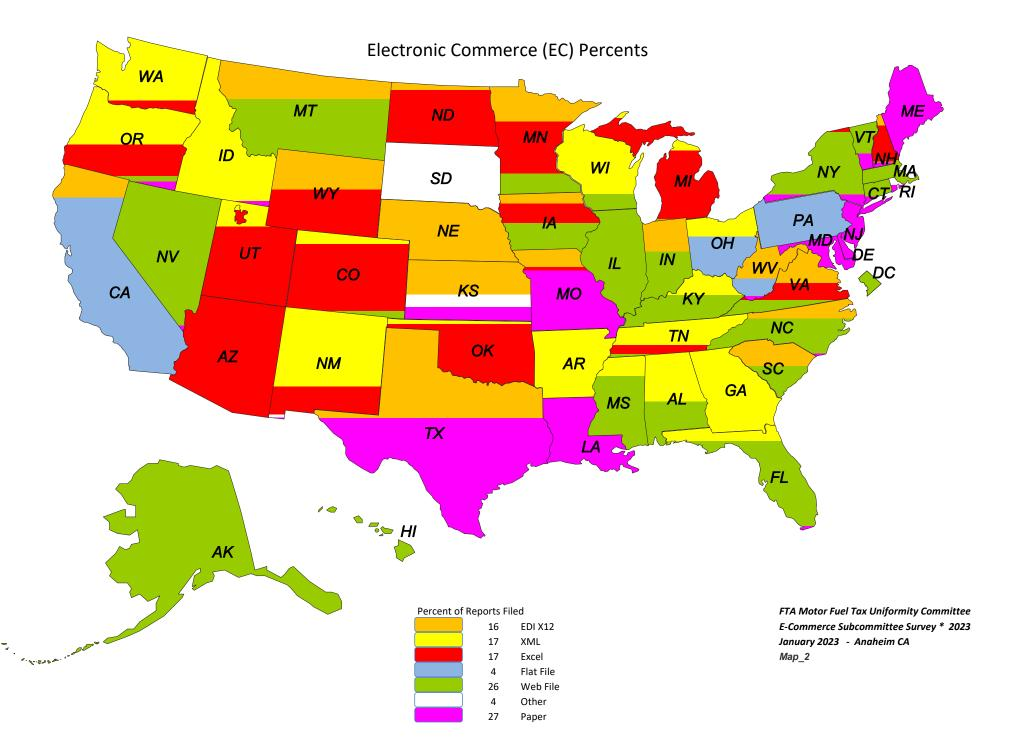


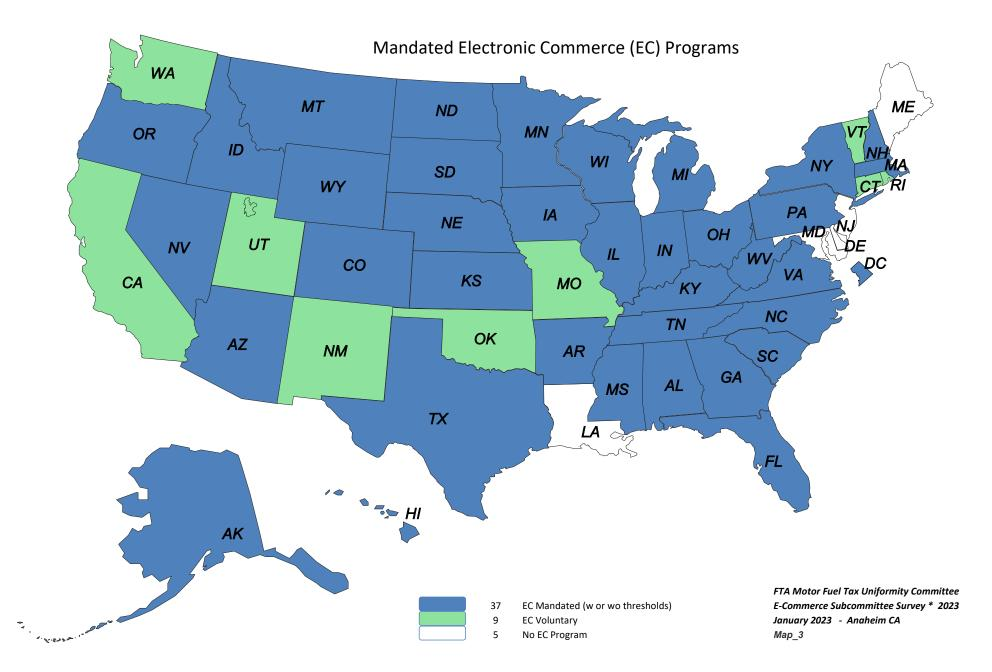
2023 EC Survey - Map Summary

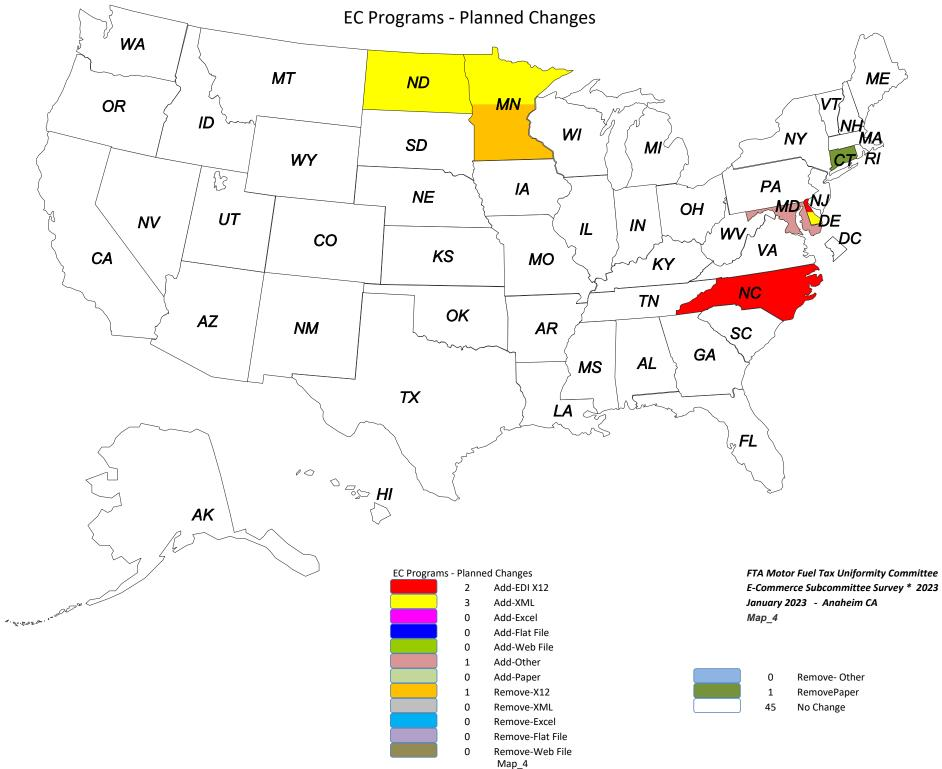
Мар	Title	Description	Data Source
1	Electronic Commerce (EC) Options	Shows the eFiling program format used by each state. A separate table is included to indicate the "Reporting Methods" based on the percentage they are used within each state.	Q1
2	Electronic Commerce (EC) Options Percents	Shows the eFiling program format utilized. A separate table is included to indicate the "Reporting Methods" based on the percentage they are used within each state.	Q2
3	Mandated Electronic Commerce (EC) Programs	Shows whether eFiling is mandated by each state. The mandate may include thresholds.	Q3
4	EC Programs - Planned Changes	Shows if the current eFiling format used by each state is expected to change. A separate table is included to indicate the programs to be added or removed.	Q4
5	Timeframe for Planned EC Option Changes	Shows the estimated timeframe for EC program changes.	Q5
6	Percent of Tax Forms eFiled	Shows the percentage of the licensees that file electronically using the available EC programs.	Q6
7	Paper Return Processing	Shows the method of processing and management of paper returns.	Q7
8	Mandatory Electronic Fund Transfers (EFT)	Shows states electronic funds transfer policy for eFiling participants. A separate Table is included to indicate the EFT options available.	Q8
9	EFT Payment Options	Shows states electronic funds transfer options for eFiling participants. A separate Table is included to indicate the EFT options available.	Q9
10	Receives Export Information from Origin States	Shows states current or future plans for sharing transaction information reported as an export from the state to another state.	Q10
11	Receives Export Information from Origin States	Shows states that receive export data from a state where the export was reported.	Q11
12	Shares Import Information to Origin States	Shows states current or future plans for sharing transaction information reported as imported from the origin state to their own state.	Q12
13	Information Provider Data Validated Against Third Party Data	Shows states currently using or planning to use third party transaction data to validate the reporting of licensees.	Q13
14	Uniformity Subcommittee Participation	Shows level of participation in the uniformity subcommittee.	Q14
15	FTA Motor Fuel Tax Regions	Shows the states in each region.	NA

FTA Motor Fuel Tax Uniformity Committee E-Commerce Subcommittee Survey * 2023 January 2023 - Anaheim CA Summary

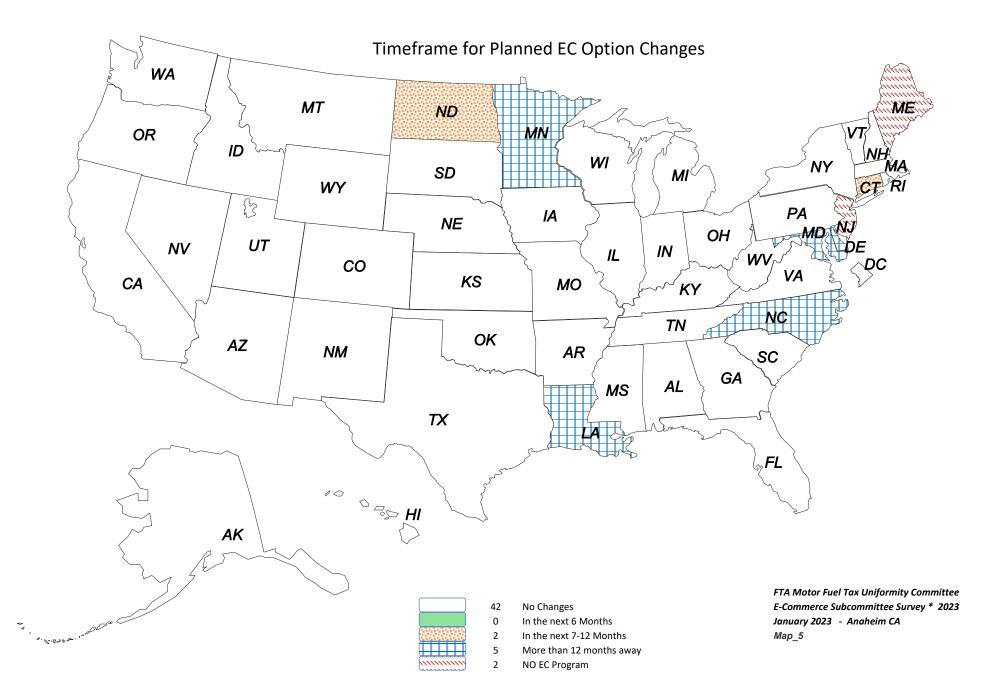


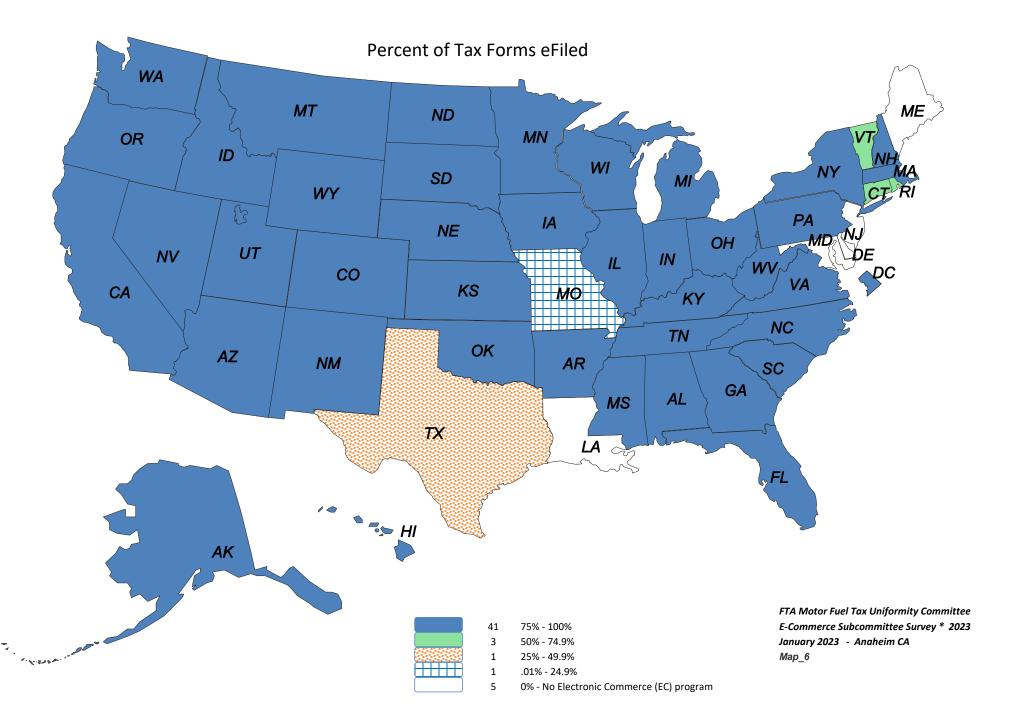


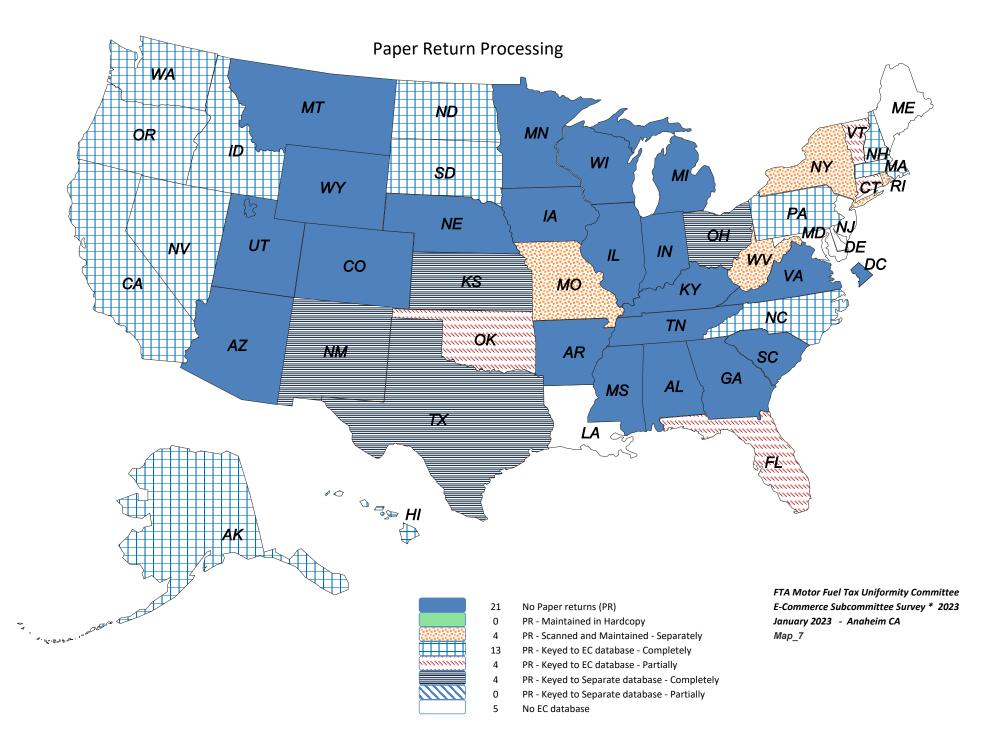


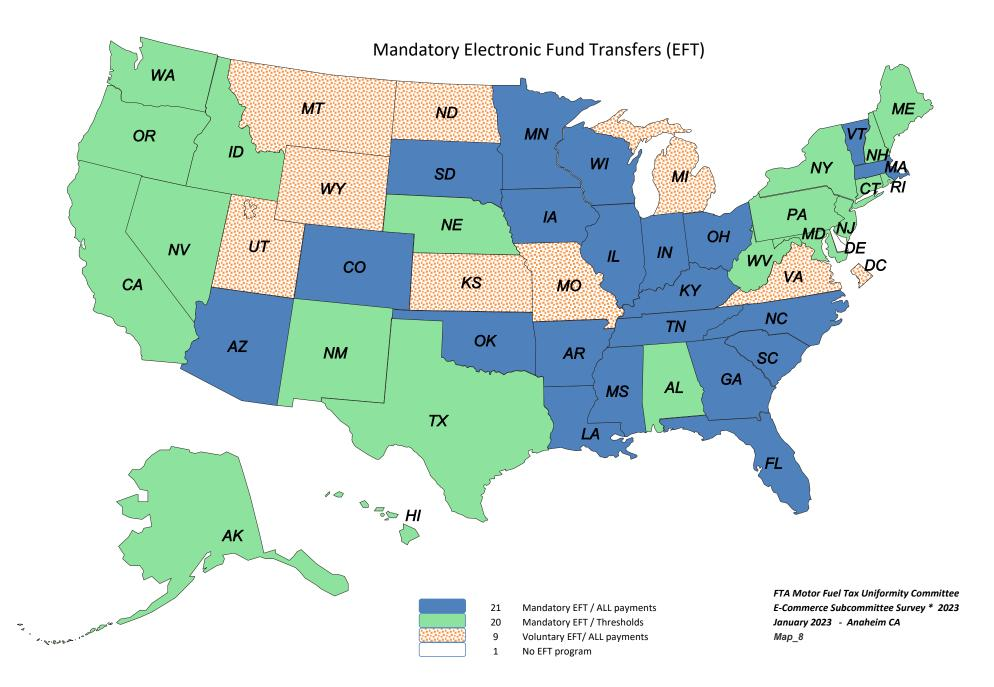


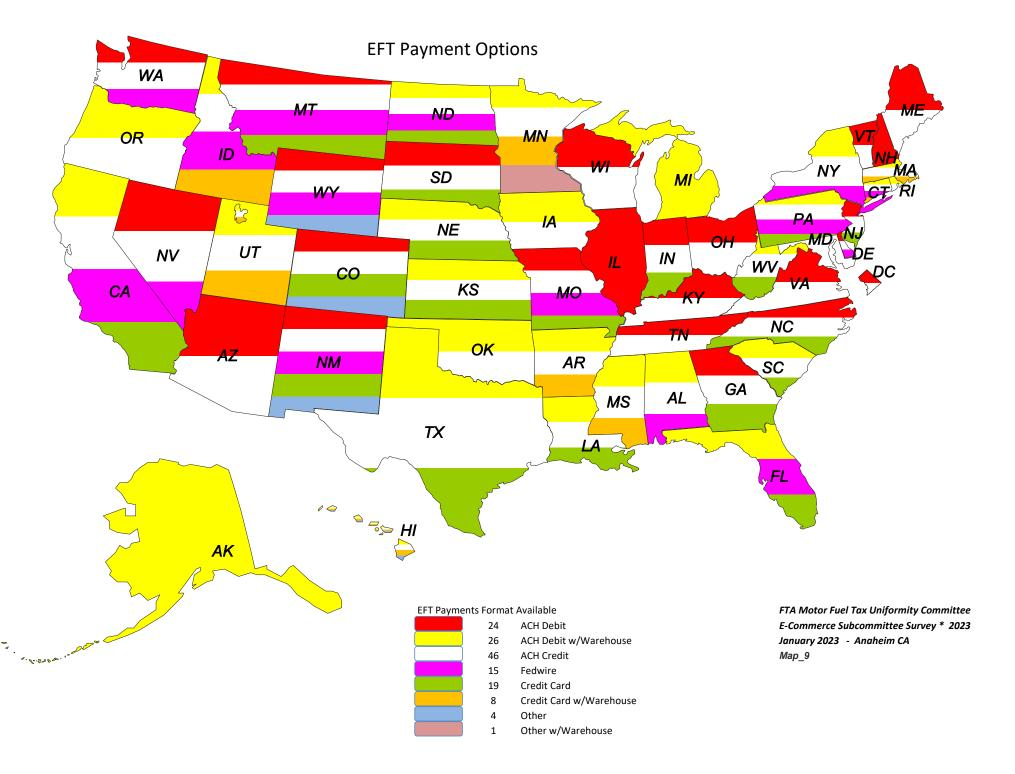
۴× .

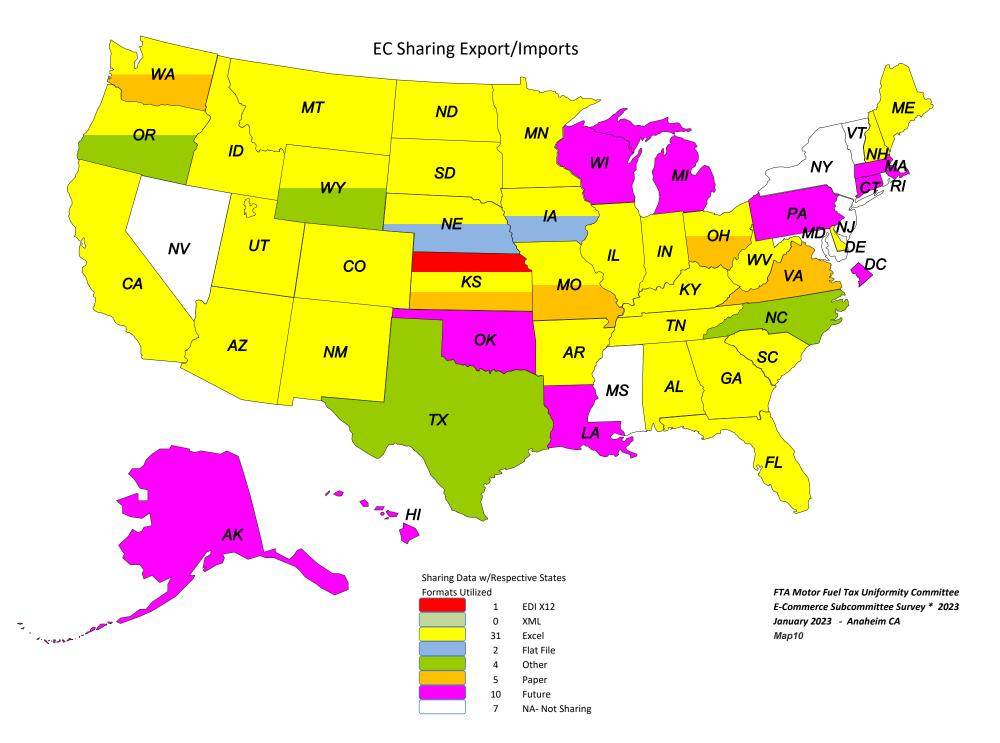


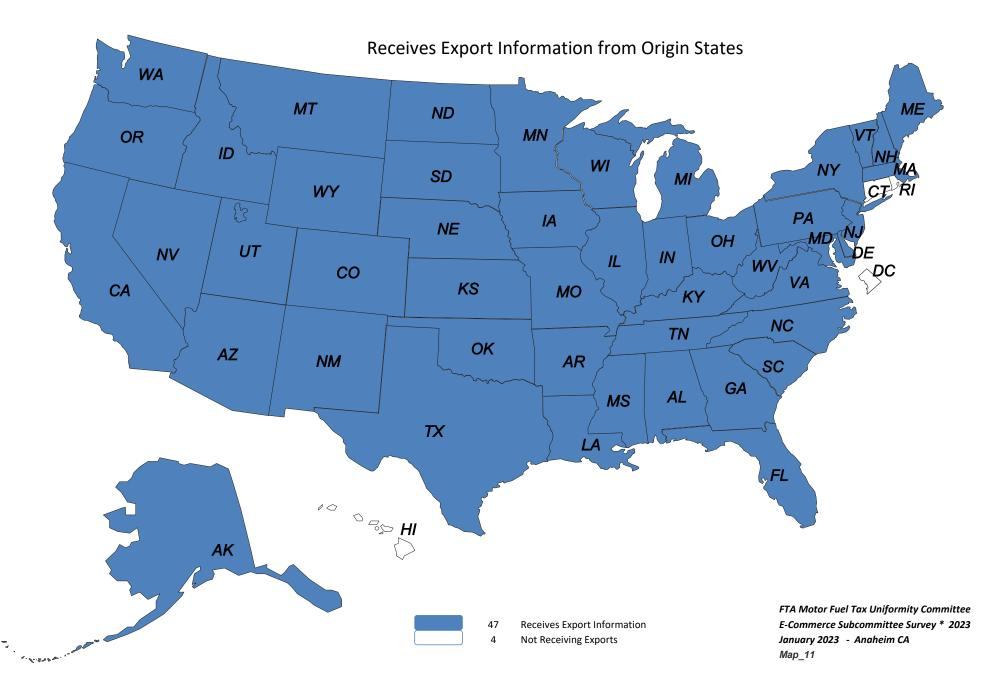


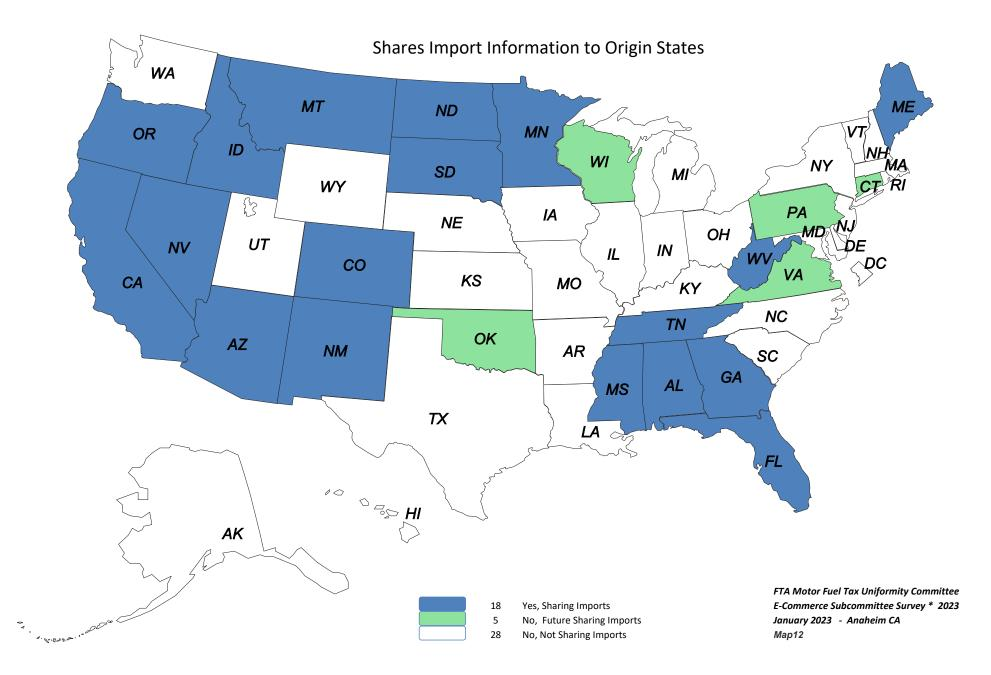


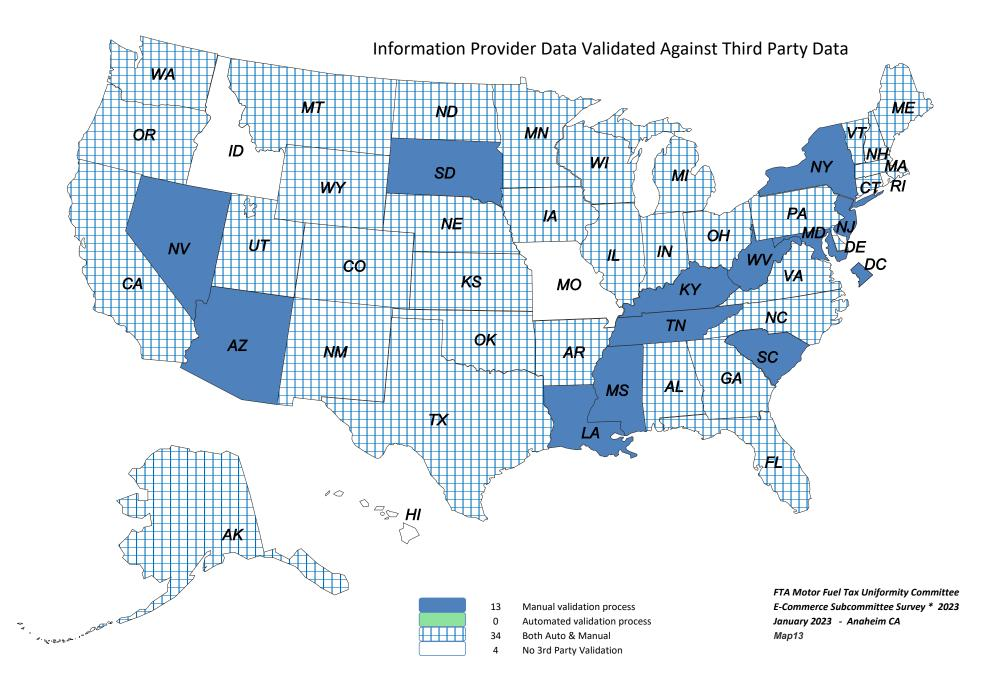


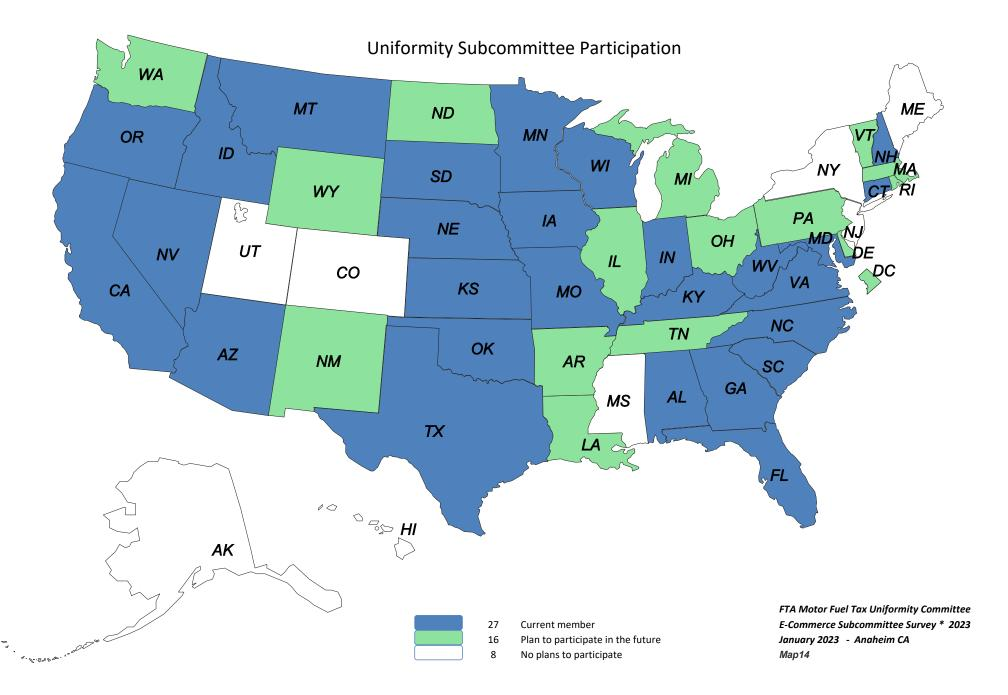


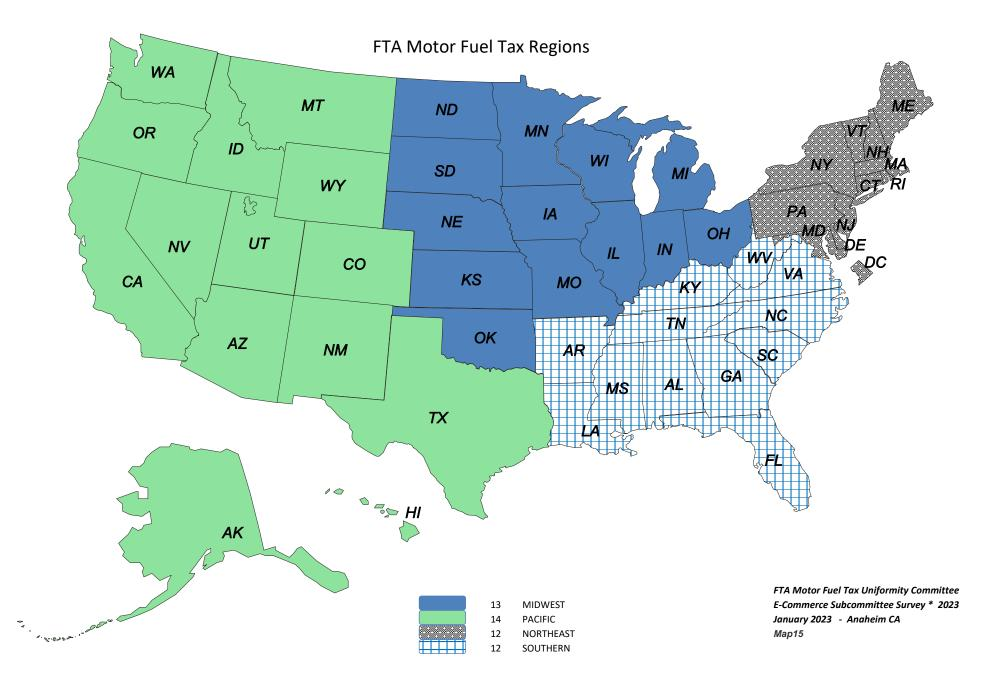












Reporting Method / Future Changes Motor Fuel EC Survey 2023

A=Add
R=Remvoe
nc=No Change

STATE NAME		Reporting Methods		ods	na= Num Not Available			
	EDI X12	XML	Excel	Flat File	WebFile	Other	Paper	
ALABAMA		52.0%			48.0%			
ALASKA					100.0%			
ARIZONA			100.0%					
ARKANSAS		100.0%						
CALIFORNIA	15.5%			83.8%			0.7%	
COLORADO		15.0%	75.0%		10.0%			
CONNECTICUT					68.0%		32.0%	
DELAWARE							100.0%	
DISTRICT OF COLUMBIA					100.0%			
FLORIDA		16.0%					5.0%	
GEORGIA		100.0%						
HAWAII					100.0%			
IDAHO		95.0%					5.0%	
ILLINOIS					100.0%			
INDIANA	40.0%				60.0%			
IOWA	18.0%		32.0%		50.0%			
KANSAS	56.0%					20.0%	24.0%	
KENTUCKY		43.0%			57.0%			
LOUISIANA							100.0%	
MAINE							100.0%	
MARYLAND							100.0%	
MASSACHUSETTS					90.0%		10.0%	
MICHIGAN		13.0%	82.0%		5.0%			
MINNESOTA	36.0%		45.0%		19.0%			
MISSISSIPPI		21.0%			79.0%			
MISSOURI	19.0%		4.0%				77.0%	
MONTANA	38.0%				62.0%			
NEBRASKA	100.0%	5						
NEVADA					95.0%		5.0%	
NEW HAMPSHIRE	21.0%		66.0%		2.0%		11.0%	
NEW JERSEY							100.0%	
NEW MEXICO		70.0%	25.0%			3.0%	2.0%	
NEW YORK			5.0%		70.0%		25.0%	
NORTH CAROLINA	33.4%				60.9%		5.7%	
NORTH DAKOTA	11.5%		88.0%				0.5%	
OHIO		40.0%		60.0%				
OKLAHOMA		8.0%	91.0%				1.0%	
OREGON		55.0%	30.0%		5.0%		10.0%	
PENNSYLVANIA				99.0%			1.0%	
RHODE ISLAND						50.0%	50.0%	
SOUTH CAROLINA	45.0%				55.0%			
SOUTH DAKOTA		_				90.0%	10.0%	
		70.0%	20.0%		10.0%			
TEXAS	42.5%						57.5%	
		25.0%	75.0%					
							35.0%	
	50.0%				25.0%			
WASHINGTON		80.0%	19.0%				1.0%	
	67.0%			25.0%			8.0%	
WISCONSIN		80.0%			20.0%			
WYOMING	45.0% 12.5%	17.3%	55.0% 16.4%	5.3%	28.1%	3.2%	17.2%	
	ALASKAARIZONAARKANSASCALIFORNIACOLORADOCOLORADOCONNECTICUTDELAWAREDISTRICT OF COLUMBIAFLORIDAGEORGIAHAWAIIIDAHOILLINOISINDIANAIOWAKANSASKENTUCKYLOUISIANAMARYLANDMARYLANDMARYLANDMICHIGANMINNESOTAMISSISSIPPIMISSOURIMONTANANEWASKANEW HAMPSHIRENEW YORKNORTH CAROLINAOHIOOKLAHOMAOKLAHOMASOUTH CAROLINASOUTH CAROLINASOUTH CAROLINASOUTH CAROLINAVIRGINIAVIRASINGTONVIRGINIAVIRGINIAWASSALINGTONWISONSIN	ALASKAIARIZONAIARKANSASICALIFORNIAICOLORADOICONRECTICUTIDELAWAREIDISTRICT OF COLUMBIAIFLORIDAIGEORGIAIHAWAIIIIDAHOIILLINOISIINDIANA40.0%IOWA18.0%KANSAS56.0%KENTUCKYILOUISIANAIMARYLANDIMARYLANDIMISSISSIPIIMISSOURI19.0%NEWARSKA100.0%NEW HAMPSHIRE21.0%NEW YORKINORTH CAROLINA33.4%NORTH CAROLINA33.4%OHIOIOKLAHOMAIOKLAHOMAIOKLAHOMAIONERSEEITENNSYLVANIAIRHODE ISLANDISOUTH CAROLINA45.0%SOUTH CAROLINAIVIRGINIAIVIRGINIAIVIRGINIAIVIRGINIAIVIRGINIAIVIRGINIAIVIRGINIAIVIRGINIAIVIRGINIAIVIRGINIAIVIRGINIAIVIRGINIAIVIRGINIAIVIRGINIAIVIRGINIAIVIRGINIAIVIRGINIAIVIRGINIAIVIRGINIA<	ALASKAIARIZONAIARKANSASICALIFORNIAICOLORADOICOLORADOICONNECTICUTIDELAWAREIDISTRICT OF COLUMBIAIFLORIDAIGEORGIAIIDAHOIIDAHOIIDAHOIIUNIANA40.0%ILLINOISIINDIANA40.0%INDIANAIMARYLANDIMARYLANDIMARYLANDIMISSISSIPPIIMISSOURIINEW JERSEYINEW MARYLANDINEW AASASINEW MARYLANDIMONTANA38.0%INONANAINEW AASAINEW AASAINEW AASAINEW AASAINEW AASAINEW AASAINEW AASAINORTH CAROLINAIARHODE ISLANDIOHIOIOHIOIOKLAHOMAIOREGONIPENNSYLVANIARHODE ISLANDSOUTH CAROLINANARNINASOUTH CAROLINAVIRGINIAVIRGINIAVERMONTVIRGINIAVIRGINIAVIRGINIAVIRGINIAVIRGINIAVIRGINIAVIRGINIANORTH CAROLINANASINGTONVIRGINIA	ALASKAInterm <th inter<="" interm<th="" td=""><td>ALASKAIIIIIIARIZONA100.0%100.0%83.8%CALIFORNIA15.5%15.0%75.0%83.8%COLORADO15.5%75.0%100.0%100.0%DELAWARE10.010.0%10.0%10.0%DISTRICT OF COLUMBIA10.0%10.0%10.0%10.0%FLORIDA10.0%10.0%10.0%10.0%10.0%GEORGIA10.0%10.0%10.0%10.0%10.0%HAWAII10.0%10.0%10.0%10.0%10.0%IULINOIS10.0%10.0%32.0%10.0%IULINOIS13.0%32.0%10.0%10.0%IUNDIANA40.0%10.0%10.0%10.0%MANSAS56.0%10.0%10.0%10.0%MANYLAND11.0%82.0%10.0%10.0%MICHIGAN13.0%82.0%10.0%10.0%MISISSISPIPI13.0%45.0%10.0%10.0%NEWADANA13.0%10.0%10.0%10.0%NEWADANA11.5%40.0%10.0%10.0%NEWAIRO11.5%40.0%10.0%10.0%NEWAIRO11.5%30.0%10.0%10.0%NEWAIRO11.5%30.0%10.0%10.0%NEWAIRO11.5%30.0%10.0%10.0%NEWAIRO11.5%30.0%10.0%10.0%NEWAIRONA11.5%30.0%10.0%10.0%NEWAIRONA10.0</td><td>ALASKAIntermIntermIntermIntermIntermIntermIntermARKANSASIIOO.0%IIOO.0%IIOO.0%IIOO.0%IARKANSASIS.0%IS.0%IS.0%IS.0%IS.0%IS.0%IS.0%IOO.0%IOO.0%COLORADOIS.0%IS.0%IS.0%IS.0%IS.0%IS.0%IOO.0%IOO.0%IOO.0%DISTRICT OF COLUMBIAIIS.0%IS.0%IS.0%IOO.0%<td>ALASKA ARIZONAIIIIIIIIARKANSASIIOO.%IOO.%IIOO.%IIICALIFORNIAI5.5%IIOO.%S3.8%IOO.%IICOINACTICUTIIIIIIIIDISTRICT OF COLUMBIAIII</td></td></th>	<td>ALASKAIIIIIIARIZONA100.0%100.0%83.8%CALIFORNIA15.5%15.0%75.0%83.8%COLORADO15.5%75.0%100.0%100.0%DELAWARE10.010.0%10.0%10.0%DISTRICT OF COLUMBIA10.0%10.0%10.0%10.0%FLORIDA10.0%10.0%10.0%10.0%10.0%GEORGIA10.0%10.0%10.0%10.0%10.0%HAWAII10.0%10.0%10.0%10.0%10.0%IULINOIS10.0%10.0%32.0%10.0%IULINOIS13.0%32.0%10.0%10.0%IUNDIANA40.0%10.0%10.0%10.0%MANSAS56.0%10.0%10.0%10.0%MANYLAND11.0%82.0%10.0%10.0%MICHIGAN13.0%82.0%10.0%10.0%MISISSISPIPI13.0%45.0%10.0%10.0%NEWADANA13.0%10.0%10.0%10.0%NEWADANA11.5%40.0%10.0%10.0%NEWAIRO11.5%40.0%10.0%10.0%NEWAIRO11.5%30.0%10.0%10.0%NEWAIRO11.5%30.0%10.0%10.0%NEWAIRO11.5%30.0%10.0%10.0%NEWAIRO11.5%30.0%10.0%10.0%NEWAIRONA11.5%30.0%10.0%10.0%NEWAIRONA10.0</td> <td>ALASKAIntermIntermIntermIntermIntermIntermIntermARKANSASIIOO.0%IIOO.0%IIOO.0%IIOO.0%IARKANSASIS.0%IS.0%IS.0%IS.0%IS.0%IS.0%IS.0%IOO.0%IOO.0%COLORADOIS.0%IS.0%IS.0%IS.0%IS.0%IS.0%IOO.0%IOO.0%IOO.0%DISTRICT OF COLUMBIAIIS.0%IS.0%IS.0%IOO.0%<td>ALASKA ARIZONAIIIIIIIIARKANSASIIOO.%IOO.%IIOO.%IIICALIFORNIAI5.5%IIOO.%S3.8%IOO.%IICOINACTICUTIIIIIIIIDISTRICT OF COLUMBIAIII</td></td>	ALASKAIIIIIIARIZONA100.0%100.0%83.8%CALIFORNIA15.5%15.0%75.0%83.8%COLORADO15.5%75.0%100.0%100.0%DELAWARE10.010.0%10.0%10.0%DISTRICT OF COLUMBIA10.0%10.0%10.0%10.0%FLORIDA10.0%10.0%10.0%10.0%10.0%GEORGIA10.0%10.0%10.0%10.0%10.0%HAWAII10.0%10.0%10.0%10.0%10.0%IULINOIS10.0%10.0%32.0%10.0%IULINOIS13.0%32.0%10.0%10.0%IUNDIANA40.0%10.0%10.0%10.0%MANSAS56.0%10.0%10.0%10.0%MANYLAND11.0%82.0%10.0%10.0%MICHIGAN13.0%82.0%10.0%10.0%MISISSISPIPI13.0%45.0%10.0%10.0%NEWADANA13.0%10.0%10.0%10.0%NEWADANA11.5%40.0%10.0%10.0%NEWAIRO11.5%40.0%10.0%10.0%NEWAIRO11.5%30.0%10.0%10.0%NEWAIRO11.5%30.0%10.0%10.0%NEWAIRO11.5%30.0%10.0%10.0%NEWAIRO11.5%30.0%10.0%10.0%NEWAIRONA11.5%30.0%10.0%10.0%NEWAIRONA10.0	ALASKAIntermIntermIntermIntermIntermIntermIntermARKANSASIIOO.0%IIOO.0%IIOO.0%IIOO.0%IARKANSASIS.0%IS.0%IS.0%IS.0%IS.0%IS.0%IS.0%IOO.0%IOO.0%COLORADOIS.0%IS.0%IS.0%IS.0%IS.0%IS.0%IOO.0%IOO.0%IOO.0%DISTRICT OF COLUMBIAIIS.0%IS.0%IS.0%IOO.0% <td>ALASKA ARIZONAIIIIIIIIARKANSASIIOO.%IOO.%IIOO.%IIICALIFORNIAI5.5%IIOO.%S3.8%IOO.%IICOINACTICUTIIIIIIIIDISTRICT OF COLUMBIAIII</td>	ALASKA ARIZONAIIIIIIIIARKANSASIIOO.%IOO.%IIOO.%IIICALIFORNIAI5.5%IIOO.%S3.8%IOO.%IICOINACTICUTIIIIIIIIDISTRICT OF COLUMBIAIII

	Future Changes								
EDI X12	XML	Excel	Flat File	WebFile	Other	Paper			
							nc		
							nc		
							nc		
							nc		
							nc		
							nc		
						R			
Α	Α								
							nc		
							nc		
							nc		
							nc		
							nc		
							nc		
							nc		
							nc		
							nc		
							nc		
							nc		
							nc		
					А				
							nc		
							nc		
R	А						ne		
N	~						nc		
							nc		
							nc		
							nc		
							nc		
							nc		
							nc		
							nc		
							nc		
A							ne		
~	А								
	A						nc		
							nc		
							nc nc		
							nc		
							nc		
							nc		
							nc		
							nc		
							nc		
							nc		
							nc		
							nc		
							nc		
							nc		
							nc		

FTA Motor Fuel Tax Uniformity Committee E-Commerce Subcommittee Survey * 2023 January 2023 - Anaheim CA Methods Methods

EFT Payments / Export Sharing Motor Fuel EC Survey 2023

		<u> </u>						 				na=No S	_
tate	STATE NAME			EFT Programs		/w	v=Warehousing			ring Export			
		ACH Debit	ACH Credit	Fedwire	Credit Card		Other	EDI X1.	XML	Excel	Flat File	Other	<u>r</u>
AL	ALABAMA	x/w	х	х						х			
AK	ALASKA	x/w											
AZ	ARIZONA	x	х							х			
AR	ARKANSAS	x/w	x		x/w					х			
CA	CALIFORNIA	x/w	х	х	х					х			
со	COLORADO	×	х		x		x			х			
СТ	CONNECTICUT	x/w	х	х	x/w								
DE	DELAWARE	x	x	х						х			
DC	DISTRICT OF COLUMBIA	x	х										
Ľ	FLORIDA	x/w		x	x					х			
GΑ	GEORGIA	x	х		x					х			
-11	HAWAII	x/w	x		x/w		x						
D	IDAHO	x/w	х	х	x/w					х			
L	ILLINOIS	x								х			
N	INDIANA	x	x		x					x			
A	IOWA	x/w	x							x	x		
(S	KANSAS	x/w	x		x			x		x			
(Y	KENTUCKY	x	x		~			~		x			
A	LOUISIANA	x/w	x		x					~			
ИE	MAINE	x	x		~					х			
ND	MARYLAND	^	x							^			
ЛА	MASSACHUSETTS	x/w	x		x/w								
ЛА	MICHIGAN	x/w	~		A/ W								
лN	MINNESOTA	x/w x/w	x		x/w		x/w			x			
ЛS	MISSISSIPPI	x/w x/w	x		x/w x/w		X/ W			×			
из 40	MISSOURI				-								
MT		X	X	X	x					x			
VII VE	MONTANA	X	x	x	x					х			
	NEBRASKA	x/w	X		x					x	x		
1V	NEVADA	x	х	x									
1H	NEW HAMPSHIRE	×								x			
11	NEW JERSEY	×	х		x							-	
M	NEW MEXICO	×	x	x	x		X			х			
١Y	NEW YORK	x/w	х	х									
IC	NORTH CAROLINA	×	x		x							×	1
ND	NORTH DAKOTA	x/w	x	х	x					х			
ЭН	OHIO	×	x							х			
ОК	OKLAHOMA	x/w	х										
DR	OREGON	x/w	x							х		x	
PA	PENNSYLVANIA	x/w	х	х	х								
RI	RHODE ISLAND	x/w	х										
С	SOUTH CAROLINA	x/w	х		х					х			
D	SOUTH DAKOTA	x	x		x					х			
'N	TENNESSEE	×	х							х			
х	TEXAS	x/w	x		x)	<
т	UTAH	x/w	x		x/w					х			
т	VERMONT	x	х										
A	VIRGINIA	x	x										
VA	WASHINGTON	x	x	x						х			
VV	WEST VIRGINIA	x/w	x		x					х			
VI	WISCONSIN	x	x										
NY	WYOMING	x	x	х			х			x		×	

F=FutureSharing na=No Sharing

F

F

F

na F F

na

na na na

F F na

na

FTA Motor Fuel Tax Uniformity Committee E-Commerce Subcommittee Survey * 2023 January 2023 - Anaheim CA EFT_Export

Contacts Motor Fuel EC Survey 2023

State	STATE NAME	Contact Name	Contact Phone	Emails	Agency
			Number		
AL	Alabama	Lee Poe	334-242-9665	Lee.Poe@revenue.alabama.gov	Department of Revenue
AK	ALASKA	Barry Grafel	907-269-3952	barry.grafel@alaska.gov	Department of Revenue, Tax Division
AZ	ARIZONA	Babette Jensen	602-712-4390	bjensen@azdot.gov	Arizona Department of Transportation
AR	ARKANSAS	Tanya Davis	501-682-4800	Tanya.Davis@dfa.arkansas.gov	Arkansas Department of Finance and Administration
CA	CALIFORNIA	Mike Hanson	916-324-2301	michael.hanson@cdtfa.ca.gov	California Department of Tax and Fee Administration
со	COLORADO	Anthony Muller	303-205-8216	anthony.muller@state.co.us	Colorado Department of Revenue
СТ	CONNECTICUT	Michael Romeo	860-541-4567	I.michael.romeo@po.state.ct.us	Department of Revenue Services
DE	DELAWARE	Deborah Phillips	302-744-2710	Debbie.Phillips@delaware.gov	DelDOT
DC	DISTRICT OF COLUMBIA	Sherri Weithers	202-442-6602	sherri.weithers@dc.gov	DC Office of Tax & Revenue
FL	FLORIDA	Michael Tay	850-717-7342	Michael.Tay@floridarevenue.com	Department of Revenue
GA	GEORGIA	Monique Williams	404-417-2447	monique.williams2@dor.ga.gov	Georgia Department of Revenue
ні	HAWAII	Kathy Nii	808-587-1577	tax.technical.section@hawaii.gov	Hawaii Department of Taxation
ID	IDAHO	Elena Gonzalez	208-334-7855	elena.gonzalez@tax.idaho.gov	Idaho State Tax Commission
IL	ILLINOIS	Tina Whitehead	217-782-4187	Christina.Whitehead@Illinois.gov	Department of Revenue
IN	INDIANA	Iona Horn-Hallstrom	317-615-2704	ihallstrom@dor.IN.gov	Department of Revenue
IA	IOWA	Scott Fitzgerald	515-281-5884	scott.fitzgerald@iowa.gov	Department of Revenue
KS	KANSAS	Edie Martin	785-296-5327	edie.martin@ks.gov	Kansas Deptartment of Revenue
KY	KENTUCKY	Kimberly Hensley	502-782-1644	KimberlyF.Hensley@ky.gov	Department of Revenue
LA	LOUISIANA	Shirley Bonaccorso	225-219-2780	shirley.bonaccorso@la.gov	Louisiana Department of Revenue
ME	MAINE	Thomas Wood	207-624-9648	thomas.k.wood@maine.gov	Dept of Admin & Financial Services/ ME Revenue Services
MD	MARYLAND	Chuck Ulm	410-260-7278	culm@marylandtaxes.gov	Comptroller of Maryland
MA	MASSACHUSETTS	Cynthia Burns	413-452-3904	burnsc@dor.state.ma.us	Department of Revenue
MI	MICHIGAN	Scott Horton	517-636-4490	hortonc4@michigan.gov	Michigan Department of Treasury
MN	MINNESOTA	Jeremy Neeck	651-556-4728	jeremy.neeck@state.mn.us	Department of Revenue
MS	MISSISSIPPI	Danielle Hughes	601-923-7153	danielle.hughes@dor.ms.gov	Mississippi Department of Revenue
MO	MISSOURI	Casandra Willis	573-751-3804	casandra.willis@dor.mo.gov	Department of Revenue
MT	MONTANA	Vanessa Olson	406-444-0806	volson@mt.gov	Department of Transportation
NE	NEBRASKA	Marcia Leichner	402-595-2013	marcia.leichner@nebraska.gov	Revenue
NV	NEVADA	Karen Stoll	775-684-4610	kstoll@dmv.nv.gov	Department of Motor Vehicles - Motor Carrier Division
NH	NEW HAMPSHIRE	Karen Colby	603-223-8063	karen.e.colby@dos.nh.gov	Department of Safety, Road Toll Bureau
NJ	NEW JERSEY	Miriam Jones	609-777-4074	miriam.jones@treas.nj.gov	New Jersey Division of Taxation
NM	NEW MEXICO	Laura Lujan	505-231-6175	laura.lujan1@state.nm.us	Taxation and Revenue Department
NY	NEW YORK	Andrew Garrigan	518-530-4417	Andrew.Garrigan@tax.ny.gov	NYS Taxation and Finance
NC	NORTH CAROLINA	Isa Momoh	919-707-7531	isa.momoh@ncdor.gov	NCDOR - Excise Tax Division
ND	NORTH DAKOTA	Amanda Filipek	701-328-2739	afilipek@nd.gov	Office of State Tax Commission
OH	OHIO	Catherine DeRose	614-644-5714	Catherine.DeRose@tax.state.oh.us	Department of Taxation
OK	OKLAHOMA	Christy Dixon	405-522-4197	cdixon@tax.ok.gov	Oklahoma Tax Commission
OR	OREGON	Douglas Kleeb	503-378-5773	douglas.j.kleeb@odot.state.or.us	Oregon Department of Transportation
PA	PENNSYLVANIA	Stephen Wisyanski	717-772-4820	swisyanski@pa.gov	Department of Revenue
RI	RHODE ISLAND	Theriza lafrate	401-574-8934	Theriza.lafrate@tax.ri.gov	Estate & Excise Tax Sections
SC	SOUTH CAROLINA	Isabelle Wise	803-896-1769	isabelle.singletarywise@dor.sc.gov	
SD	SOUTH CAROLINA SOUTH DAKOTA	Shauna Anker	605-367-5800	sdmotorfuel@state.sd.us	SC Department of Revenue Department of Revenue
TN	TENNESSEE				
TX	TENNESSEE	Rodney Pendley Julian "JD" Daniels	615-532-6124 512-475-0440	<u>rodney.pendley@tn.gov</u> julian.daniels@cpa.texas.gov	Tennessee Department of Revenue Texas Comptroller of Public Accounts
UT	UTAH	John Manning	801-297-4678	jmanning@utah.gov	Utah State Tax Commission
VT		-		Diane.Coles@vermont.gov	
VA	VERMONT	Diane Coles	802-595-6206		Department of Motor Vehicles
	VIRGINIA WASHINGTON	Tammy West	804-367-0883	tammy.west@dmv.virginia.gov	Department of Motor Vehicles
WA		Debbie Sanders	360-664-1481	dsanders@dol.wa.gov	Department of Licensing
WV	WEST VIRGINIA	Catherine Mitchell	304-558-8618	catherine.l.mitchell@wv.gov	WV State Tax Department
WI	WISCONSIN	Sue Ann Nelson	608-261-8985	sue.nelson@wisconsin.gov	Wisconsin Department of Revenue
WY	WYOMING	Kimberly Peters	307-777-3926	kimberly.peters@wyo.gov	Wyoming Department of Transportation

FTA Motor Fuel Tax Uniformity Committee E-Commerce Subcommittee Survey * 2023 January 2023 - Anaheim CA Contacts

